Guildford Borough Council survey results 2017 Your view on Taxi and Private Hire Conviction Policy and Safeguarding Training

Powered by 🥎 SurveyMonkey

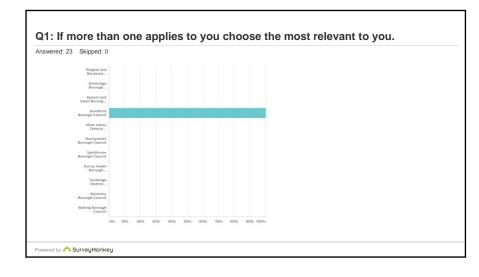
23

Total Responses

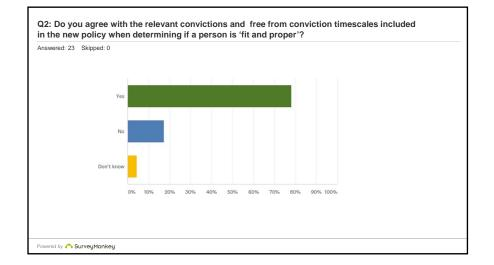
Date Created: Tuesday, June 27, 2017

Complete Responses: 20

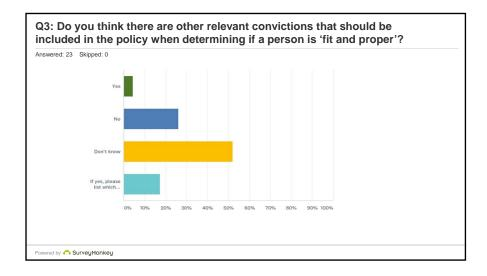
Powered by 🧄 SurveyMonkey

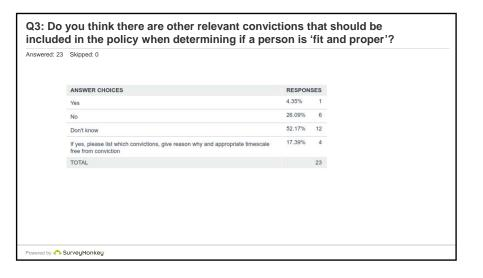


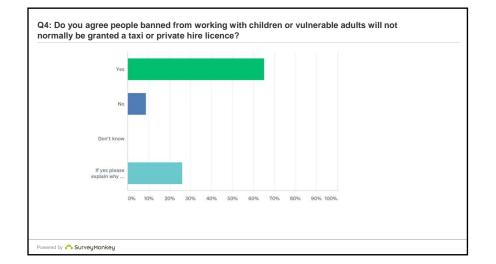
ANSWER CHOICES	RESPONSES	
Reigate and Banstead Borough Council	0.00%	0
Elmbridge Borough Council.	0.00%	0
Epsom and Ewell Borough Council	0.00%	0
Guildford Borough Council	100.00%	23
Mole Valley District Council	0.00%	0
Runnymede Borough Council	0.00%	0
Spelthorne Borough Council	0.00%	0
Surrey Heath Borough Council.	0.00%	0
Tandridge District Council	0.00%	0
Waverley Borough Council	0.00%	0
Woking Borough Council	0.00%	0
TOTAL		23



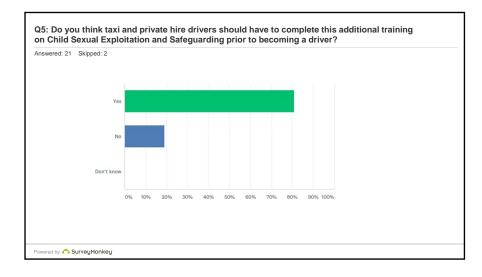
nswered: 23	Skipped: 0			
	ANSWER CHOICES	RESPONSES		
	Yes	78.26%	18	
	No	17.39%	4	
	Don't know	4.35%	1	
	TOTAL		23	



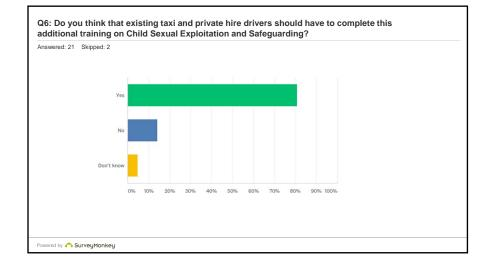




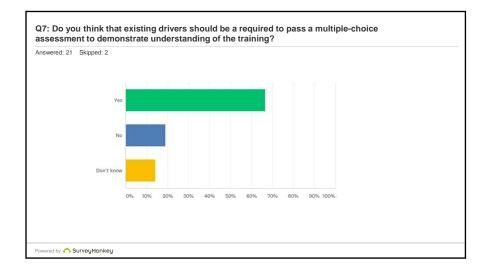
15
2
0
6
23



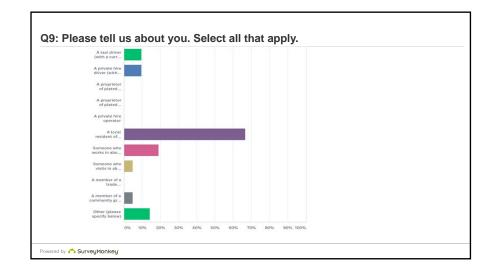
ANSWER CHOICES RESPONSES	
Yes 80.95%	17
No 19.05%	4
Don't know 0.00%	0
TOTAL	21



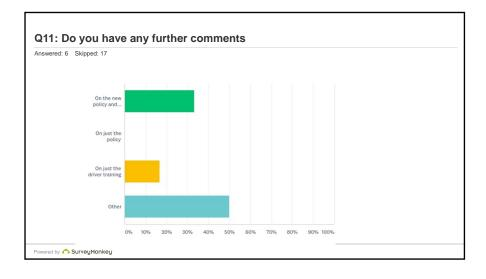
nswered: 21	Skipped: 2		
	ANSWER CHOICES	RESPONSES	
	Yes	80.95%	17
	No	14.29%	3
	Don't know	4.76%	1
	TOTAL		21



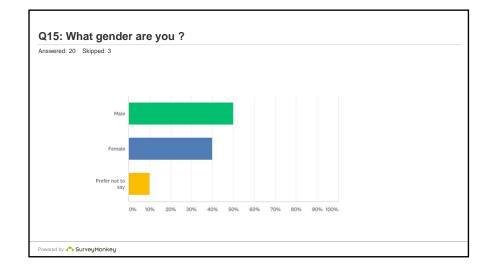
ANSWER CHOICES RESPONSES	
Yes 66.67%	14
No 19.05%	4
Don't know 14.29%	3
TOTAL	21



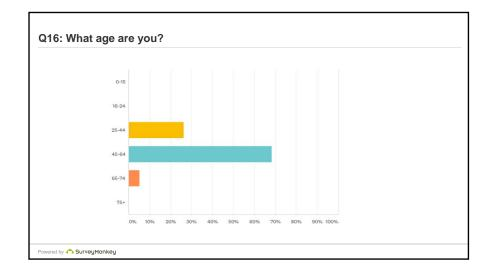
Answered: 21	Skipped: 2		
	ANSWER CHOICES	RESPONSE	s
	A taxi driver (with a current licence)	9.52%	2
	A private hire driver (with a current licence)	9.52%	2
	A proprietor of plated hackney carriage vehicle	0.00%	0
	A proprietor of plated private hire vehicle	0.00%	0
	A private hire operator	0.00%	0
	A local resident of above Borough	66.67%	14
	Someone who works in above Borough	19.05%	4
	Someone who visits in above Borough	4.76%	1
	A member of a trade association (please specify below)	0.00%	0
	A member of a community group (please specify below)	4.76%	1
	Other (please specify below)	14.29%	3
	Total Respondents: 21		



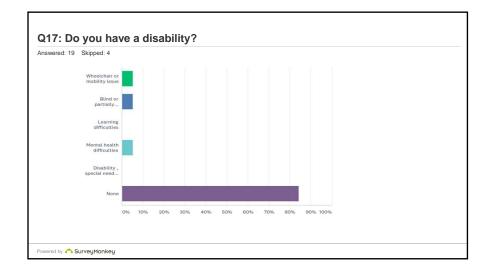
ANSWER CHOICES RESPONSES	
On the new policy and driver training 33.33%	2
On just the policy 0.00%	0
On just the driver training 16.67%	1
Other 50.00%	3
TOTAL	6



ANSWER CHOICES	RESPONSES	
Male	50.00%	10
Female	40.00%	8
Prefer not to say	10.00%	2
TOTAL		20



Answered: 19	Skipped: 4		
	ANSWER CHOICES	RESPONSES	
	0-15	0.00%	0
	16-24	0.00%	0
	25-44	26.32%	5
	45-64	68.42%	13
	65-74	5.26%	1
	75+	0.00%	0
	TOTAL		19



nswered: 19	Skipped: 4		
	ANSWER CHOICES	RESPONSE	s
	Wheelchair or mobility issue	5.26%	1
	Blind or partially sighted	5.26%	1
	Learning difficulties	0.00%	0
	Mental health difficulties	5.26%	1
	Disability , special need or medical condition not listed	0.00%	0
	None	84.21%	16
	TOTAL		19